

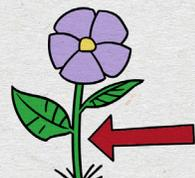
Phonics: St- Blends

Phonics: St Blends
Name: Sam _____

s t o o l

Phonics: St Blends
Name: Amy _____

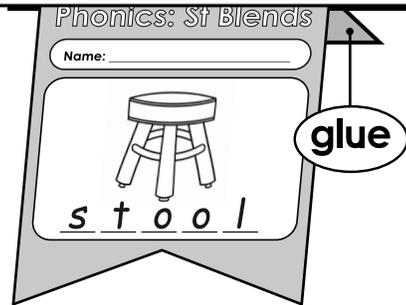
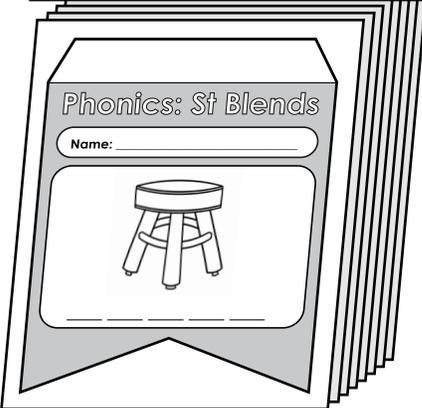
s t i c k

Phonics: St Blends
Name: Sara _____

s t e m



Preview

Please log in to download the printable version of this worksheet.





Fold along this line

Phonics: St Blends

Name: _____



Preview

Please log in to download the printable version of this worksheet.



stool

Step 1: Write your name.

Step 2: Color the picture and write the word.

Step 3: Cut out the pennant. Give it to your teacher.



Fold along this line

Phonics: St Blends

Name: _____



Preview

Please log in to download
the printable version of this worksheet.

stick

Step 1: Write your name.

Step 2: Color the picture and write the word.

Step 3: Cut out the pennant. Give it to your teacher.



Fold along this line

Phonics: St Blends

Name: _____



Preview

Please log in to download
the printable version of this worksheet.



stem

Step 1: Write your name.

Step 2: Color the picture and write the word.

Step 3: Cut out the pennant. Give it to your teacher.



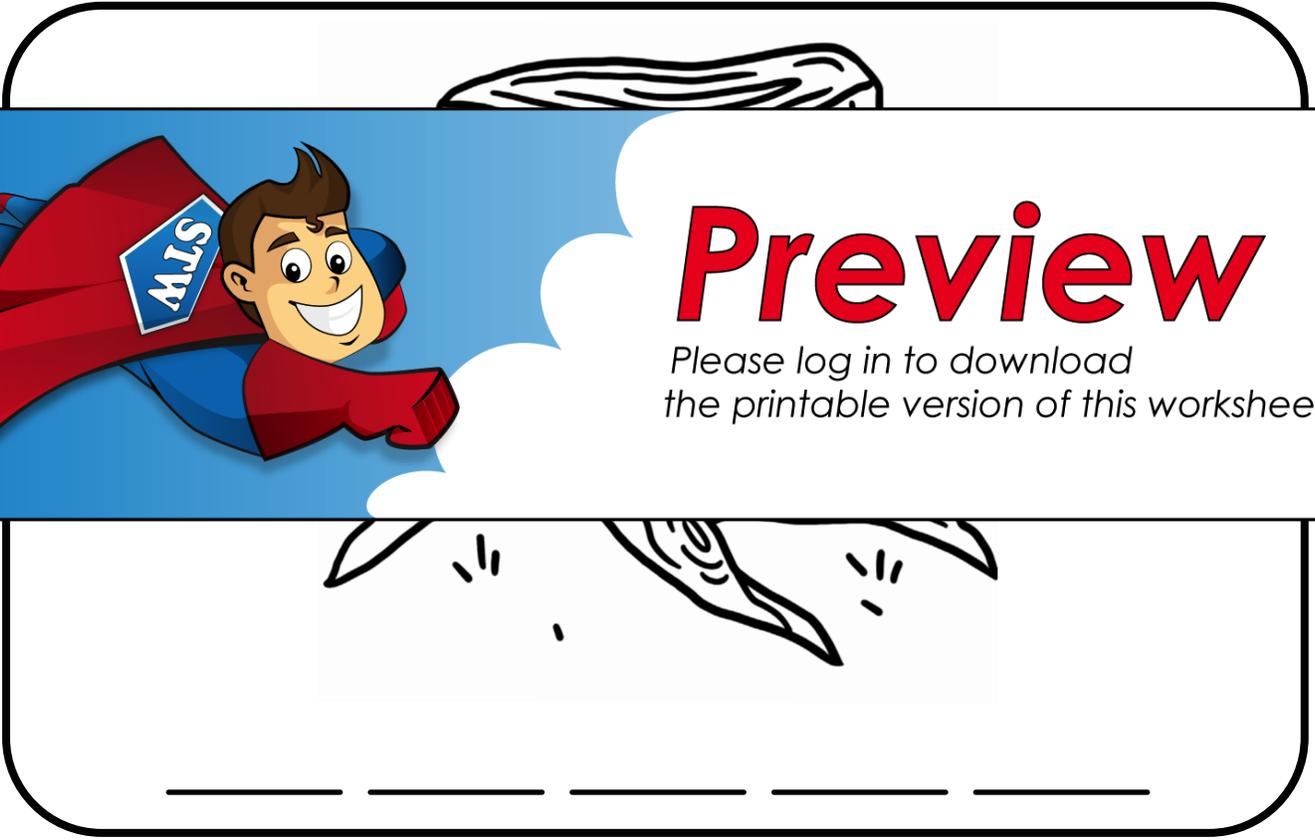
Fold along this line

Phonics: St Blends

Name: _____



Preview
Please log in to download
the printable version of this worksheet.



stump

- Step 1:** Write your name.
- Step 2:** Color the picture and write the word.
- Step 3:** Cut out the pennant. Give it to your teacher.



Fold along this line

Phonics: St Blends

Name: _____



Preview

Please log in to download
the printable version of this worksheet.

stop

Step 1: Write your name.

Step 2: Color the picture and write the word.

Step 3: Cut out the pennant. Give it to your teacher.



Fold along this line

Phonics: St Blends

Name: _____



Preview

Please log in to download
the printable version of this worksheet.

star

Step 1: Write your name.

Step 2: Color the picture and write the word.

Step 3: Cut out the pennant. Give it to your teacher.



Fold along this line

Phonics: St Blends

Name: _____



Preview

Please log in to download
the printable version of this worksheet.

story

Step 1: Write your name.

Step 2: Color the pennant.

Step 3: Cut out the pennant. Give it to your teacher.



Fold along this line

Phonics: St Blends

Name: _____



Preview

Please log in to download
the printable version of this worksheet.

stairs

Step 1: Write your name.

Step 2: Color the picture and write the word.

Step 3: Cut out the pennant. Give it to your teacher.



Fold along this line

Phonics: St Blends

Name: _____



Preview

Please log in to download
the printable version of this worksheet.

stamps

Step 1: Write your name.

Step 2: Color the picture and write the word.


Step 3: Cut out the pennant. Give it to your teacher.



Fold along this line

Phonics: St Blends

Name: _____



strawberry

Step 1: Write your name.

Step 2: Color the picture and write the word.

Step 3: Cut out the pennant. Give it to your teacher.